

The Gingerbread Man



ACTIVITY BOOK

OXFORD

UNIVERSITY PRESS

Great Clarendon Street, Oxford 0x2 6DP

Oxford University Press is a department of the University of Oxford. It furthers the University's objective of excellence in research, scholarship, and education by publishing worldwide in

Oxford New York

Auckland Cape Town Dar es Salaam Hong Kong Karachi Kuala Lumpur Madrid Melbourne Mexico City Nairobi New Delhi Shanghai Taipei Toronto

With offices in

Argentina Austria Brazil Chile Czech Republic France Greece Guatemala Hungary Italy Japan Poland Portugal Singapore South Korea Switzerland Thailand Turkey Ukraine Vietnam

OXFORD and OXFORD ENGLISH are registered trade marks of Oxford University Press in the UK and in certain other countries

© Oxford University Press 2001

The moral rights of the author have been asserted Database right Oxford University Press (maker)
First published 2001
2012 2011 2010 2009 2008

10 9 8 7

No unauthorized photocopying

All rights reserved. No part of this publication may be reproduced, stored in a retrieval system, or transmitted, in any form or by any means, without the prior permission in writing of Oxford University Press, or as expressly permitted by law, or under terms agreed with the appropriate reprographics rights organization. Enquiries concerning reproduction outside the scope of the above should be sent to the ELT Rights Department, Oxford University Press, at the address above You must not circulate this book in any other binding or cover and you must impose this same condition on any acquirer

Any websites referred to in this publication are in the public domain and their addresses are provided by Oxford University Press for information only. Oxford University Press disclaims any responsibility for the content

ISBN: 978 o 19 422062 o

A recorded reading of this *Classic Tale* is available on cassette in either British or American English. Each cassette features two stories. The Gingerbread Man and The Town Mouse and the Country Mouse 978 o 19 4220231 (British English) 978 o 19 422033 (American English)

Printed in China

ACKNOWLEDGEMENTS

Original story retold by: Sue Arengo

Illustrated by: Teri Gower (Gary Rees pages 7,9,12)

CLASSIC TALES

Beginner 1 [100 headwords]

The Enormous Turnip 978 0 19 422002 6

The Little Red Hen 978 0 19 422086 6

Lownu Mends the Sky 978 019 422551 9

The Magic Cooking Pot 978 019 422074 3

The Magic Cooking 1 of 7/6 of 7 422074 3

The Princess and the Pea 978 0 19 422552 6

Rumplestiltskin 978 0 19 422087 3

The Shoemaker and the Elves 978 0 19 422073 6

Three Billy-Goats 978 019 422003 3

Beginner 2 [150 headwords]

The Fisherman and his Wife 978 0 19 422057 6

The Gingerbread Man 978 0 19 422022 4

Jack and the Beanstalk 978 0 19 422538 0

Thumbelina 978 019 422537 3

The Town Mouse and the Country Mouse 978 019 422021 7

The Ugly Duckling 978 0 19 422058 3

Elementary 1 [200 headwords]

Aladdin 978 0 19 422536 6

Goldilocks and the Three Bears 978 0 19 422001 9

Little Red Riding Hood 978 0 19 422000 2

The Little Mermaid 978 0 19 422535 9

Elementary 2 [300 headwords]

Cinderella 978 0 19 422005 7

The Goose Girl 978 0 19 422545 8

Sleeping Beauty 978 019 422011 8

The Twelve Dancing Princesses 978 0 19 422546 5

Elementary 3 [400 headwords]

Beauty and the Beast 978 0 19 422006 4

Snow White and the Seven Dwarfs 978 019 4220101

Big Books are available for the/ollowing Classic Tales:

The Enormous Turnip Big Book 978 0 19 422517 5

Three Billy-Goats Big Book 978 0 19 422517

The Gingerbread Man Big Book 978 0 19 422519 9

The Town Mouse and the Country Mouse Big Book 978 019 422520 5

All Classic Tales have an accompanying Activity Book and cassette.

Please consult your OUT office for more details, or visit the website: <www.oup.com/elt/readers/classictales>

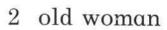


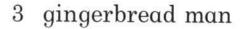


Before you read, can you match the words with the pictures?

α

1 old man










6 fox









e





b







Act the play.

Scene 1

Old Man What are you doing?

Old Woman I'm making a gingerbread man.

Chant A head, two arms, two legs, two

eyes, a nose, and a mouth! It's a

gingerbread man.

Old Woman You're a little boy. My little boy!

In you go!

Chant In you go! Into the oven!

Scene 2

Gingerbread Man Open the door! I want to

come out.

Chant Open the door! He wants to come

out.

Old Woman Stop! Come here!

Old Man Stop! Come here!

Gingerbread Man Run, run. You can run. Yes,

you can! But you can't catch me.

I'm the gingerbread man!

Chant Run, run. You can run. Yes, you

can! But you can't catch me.

I'm the gingerbread man!






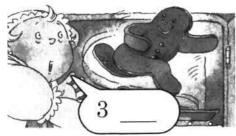
Answer the questions.

1	The old woma	n makes the gir	ngerbread man in
	a 🗌 garden	b 🗸 kitchen	c river
2	She puts the g	gingerbread man	\mathbf{i} in the \dots
	α oven	b house	c 🗌 garden
3	The gingerbre	ad man out	of the oven.
		b swims	23
	d walks	b Swiiis	c jumps
4	The old man o	and the old wom	an shout ''
	a Stop!	b Run!	c Goodbye!
5	Soon the ging	erbread man see	es α
	a cow	b woman	c house
	379		
6	The cow want	s to eat	
			c the grass
	u nowers		c the grass
7	The gingerbre	ad man doesn't	
	-	b 🗌 stop	(<u>190</u>
	u run	ь 🗀 втор	c snout




What do they say?










- a Oh!
- b In you go!
- c Open the door!
- d Stop!
 Come here!
 I want to
 eat you.
- e Stop! Come here!
- f You can't catch me!






Fill in the gaps. across after from in out of



The old man is ___in__ the garden.




A voice is coming the oven.




He runs _____ the kitchen.



The old woman is the kitchen.



He's jumping the oven.



They run _____





Act the play.

Scene 3

Cow Stop! Come here! I want to eat you.

Gingerbread Man I can run away from an old woman and an old man. So, I can run away from a cow!

Chant Run, run. You can run. Yes, you can!
But you can't catch me.
I'm the gingerbread man!

Scene 4

Horse Stop! Come here! I want to eat you.

Gingerbread Man I can run away from a cow. So, I can run away from a horse!

Chant Run, run. You can run. Yes, you can!
But you can't catch me.
I'm the gingerbread man!

Scene 5

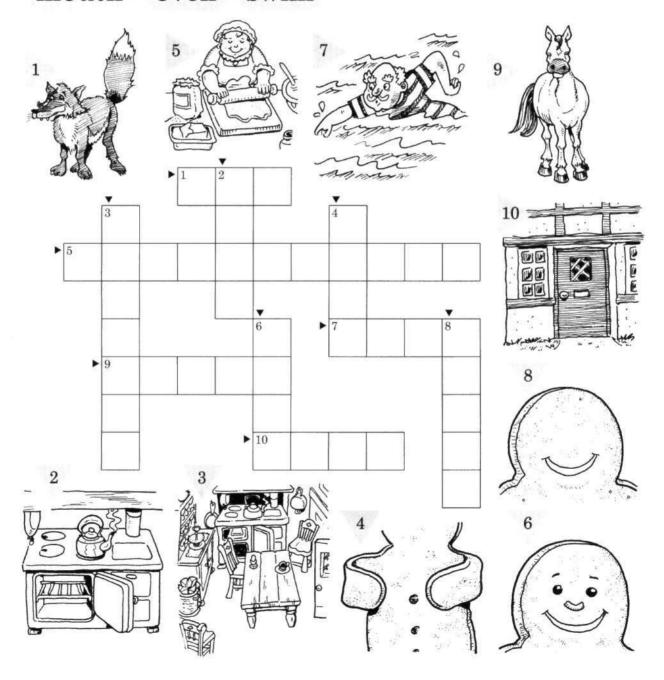
Fox Stop! Come here!

Gingerbread Man I can run away from a horse. So, I can run away from a fox!

Chant Run, run. You can run. Yes, you can!
But you can't catch me.
I'm the gingerbread man!



Crossword. arms doors fox gingerbread head horse kitchen mouth oven swim








Put the words in the correct order.

- 1 any children don't have They . They don't have any children.
- 2 a hears little old The woman voice .
- want come I out to ! 3
- doesn't gingerbread man stop The
- don't eat I to want you . 5
- fox's on sits tail He the . 6





Write the words. arms back ears eyes head legs mouth nose tail





Act the play.

Scene 6

Fox Stop! I don't want to eat you.

I want to talk to you.

I want to be friends with you!

Gingerbread Man Oh no! A river! I can't swim!

Fox Listen. I can help you.

I can swim across and you can sit on my tail.

Scene 7

Fox Listen! You are too big for my tail.

Sit on my back.

Chant So, he sits on his back.

Fox Listen! You are too big for my back.

Sit on my nose.

Chant So, he sits on his nose.

Fox Up! Up! Up! Up you go!

Gingerbread Man Help! My legs!

Help! My arms!

Chant Then the fox eats his head!

And that is the end of the


gingerbread man.





Complete the sentences with these words. catches makes opens runs sits swim throws


- 1 An old woman <u>makes</u> a gingerbread man.
- 2 He _____ out of the house.
- 3 He can't _____ across the river.
- 4 So he _____ on α fox.
- 5 The fox _____ him up.
- 6 Then he _____ his mouth and . . .







Match the words to the pictures.





Are these sentences true or false?

1	The old man makes the gingerbread man. True False
2	The gingerbread man jumps out of the oven. True False
3	A cow runs after him. $\ \ \ \ \ \ \ \ \ \ \ \ \ $
4	A horse runs after him. $\ \ \ \ \ \ \ \ \ \ \ \ \ $
5	The fox can swim.
6	The gingerbread man can swim. True False
7	The gingerbread man sits on the fox's tail. True False
8	The gingerbread man sits on the fox's nose. True False
9	The gingerbread man eats the fox. True False
10	The fox eats the gingerbread man. True False





Chant the story of the gingerbread man.

- * A woman hears a voice.
 - It's coming from the oven.
- * It's the gingerbread man
 - and he wants to come out!
- * 'Stop!' says the woman.
 - ♦ He jumps out of the oven.
- * 'Come here!' says the man.
 - He runs out of the house.
- * A cow, a horse, and a fox
 - all want to eat him.
- ★ But nobody can catch him.
 - They can't catch him.
- ★ Then he comes to a river.
 - Oh, no! He can't swim.
- * 'I can help you,' says the fox.
 - 'I can swim across the river.'
- ★ So he sits on the fox . . .
 - and the fox eats him!








Match the pictures to the sentences.











- a The gingerbread man jumps out of the oven.
- b A horse runs after him.
- c The old woman hears a little voice.
- d He runs away from a cow.
- e The fox eats him.
- f He sits on the fox's nose.







Answer the questions.

1	Who makes the gingerbread man?
	α the old man c the fox
	b 🖊 the old woman
2	He jumps out of the
	α oven b river c tree
3	The gingerbread man can very fast.
	a 🗌 run b 🗌 swim c 🔲 walk
4	The gingerbread man can't
	$\alpha \square run$ $b \square shout$ $c \square swim$
5	He sits on the nose.
	α \square cow's $$ b \square fox's $$ c \square horse's
6	The throws him up and catches him in his
	mouth.
	$\alpha \ \square \ cow \ b \ \square \ fox \ c \ \square \ horse$
7	Who eats the gingerbread man?
	α the old man c the fox
	b the old woman
	b the old wollding

USING THIS ACTIVITY BOOK

Before Reading

Classic Tale: Talking about the cover.

Ask the students:

Who can you see in the picture?

Who makes the gingerbread man? The old man or the old woman?

Why is the gingerbread man running away from them? Do you think they can catch him?

Activity 1

Ask the students:

Look at number four. Read the word. Can you see a picture of a cow? Is it 'd'? No, that's a horse! Is it 'e'? No, that's a fox's tail! So the answer is four 'f.

Match the words with the pictures.

Students do activity 1. Check their answers.

While Reading

Activity 2 [Cassette pages 2-7]

Play the cassette while students read pages 2-7 in their Classic Tale. Let students reread pages 2-7 at their own pace. Encourage students to look for the words they do not know in the glossary on pages 22-23 of the Classic Tale. Ask students to act the play. Students without a part read the chant.

Activity 3 [Cassette page 8]

Play the cassette while students read page 8 in their Classic Tale. Let students reread page 8 at their own pace and do activity 3. Check their answers.

Activity 4

Tell the students:

Look at picture one. What does the old woman say? She says, 'In you go!' So the answer is one 'b'.

Let students reread pages 2-8 at their own pace and do activity 4. Check their answers.

Activity 5 [Cassette page 9]

Play the cassette while students read page 9 in their Classic Tale. Let students reread page 9 at their own pace and do activity 5. Check their answers.

Activity 6 [Cassette page 10-13]

Play the cassette while students read pages 10-13 in their *Classic Tale*. Let students reread pages 10-13 at their own pace. Ask students to act the play. Students without a part read the chant.

Activity 7 [Cassette page 14-15]

Play the cassette while students read pages 14-15 in their *Classic Tale*. Let students reread pages 14-15 at their own pace.

Look at the crossword. Look at one across. How many letters? Look at the picture? So what's one across? Look at two down. How many letters? Look at the picture? What is it? So what's two down?

Students do Activity 7. Encourage students to look for the words they do not know in the glossary on pages 22-23 and in the story.

Activity 8 [Cassette page 16-17]

Play the cassette while students read pages 16-17 in their *Classic Tale*. Let students reread pages 16-17 at their own pace. Tell the students:

Put the words in the correct order. Then find the sentences in the story and check your answers.

Students do activity 8. Check their answers.

Activity 9

Tell the students:

Find the letters in the pictures. Write the words. Students do activity 9. Check their answers.

Activity 10 [Cassette page 18-19]

Play the cassette while students read pages 18-19 in their *Classic Tale*. Let students reread pages 18-19 at their own pace.

Ask students to act the play. Students without a part read the chant.

After Reading

Activity 11

Ask the students:

The gingerbread man sits on the fox's nose. Then what does the fox do?

Students do activity 11. Check their answers.

Activity 12

Tell the students:

Match the words to the pictures.

Students do activity 12. Check their answers.

Activity 13

Ask the students:

The old man makes the gingerbread man. True or false? Who makes the gingerbread man?

Students do activity 13. Check their answers.

Activity 14

Tell the students:

This half of the class are stars. This half of the class are diamonds. Stars read a line, then diamonds read a line. Students do activity 14.

Activity 15

Tell the students:

Match the pictures to the sentences.

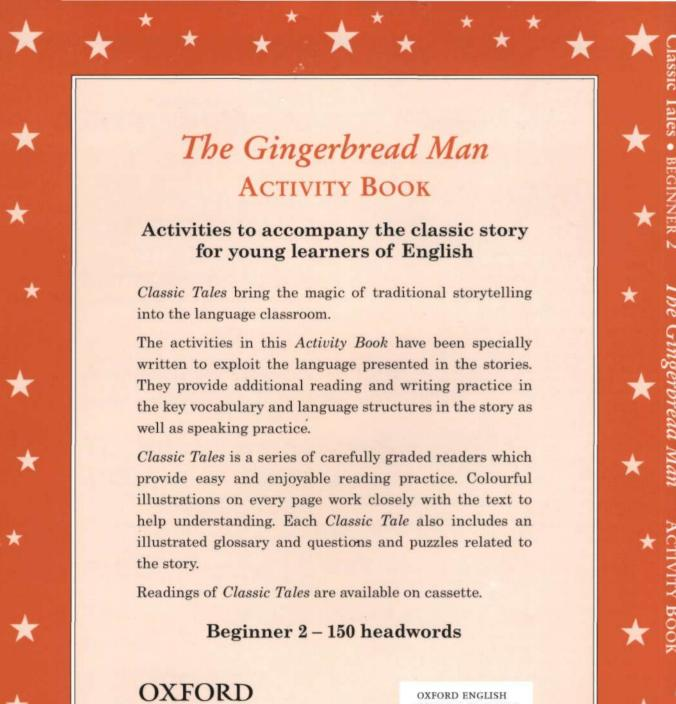
Students do activity 15. Check their answers.

Activity 16

This is a reading comprehension to show whether students have understood the story and are able to answer simple questions within the language level of the story. Students do activity 16.

Then tell the students:

Reread the story and check your answers.



www.oup.com/elt



